


Gray Metal Products - Product Data Sheet (PDS) Body: 26 Gauge

Product No. 120 Wallstack Elbow Shortway

All measurements are in inches







Part #	FO	ВО	TH	W	Т
10X2-120	10" X 2 1/4"	10 1/4 X 2 1/4"	3 3/4"	3 3/8 '	1 1/8"
10X3-120	10" X 3 1/4"	10 1/8" X 2 1/2"	4 5/8"	4 1/2"	1 1/8"
12X2-120	12" X 2 1/4"	12 1/8" X 2 3/8"	3 5/8"	3 3/8"	1 1/8"
12X3-120	12" X 3 1/4"	12 1/4" X 3 3/8"	4 5/8"	4 3/8"	1 1/8"
14X2-120	14" X 2 1/4"				
14X3-120	14" X 3 1/4"	14 1/8"X3 7/8"	4 5/8"	4 1/2"	1 1/8"

Tolerance = plus or minus .125" (1/8")